

color guide

**PIGMENT** 

Create unique patterns and sleek finishes with our vibrant collection of pearlescent PIGMENT. When PIGMENT is mixed into resinous floor coatings, it provides a surface that is both functional and modern.

Choose a single color or multiple colors to produce unique marble-like effects and artistic flooring patterns. The large range of available colors offers limitless creative possibilities.




## **PIGMENT** pairings
























## cool

bring cool and tranquil colors into your space










## warm


energize and warm up your environment

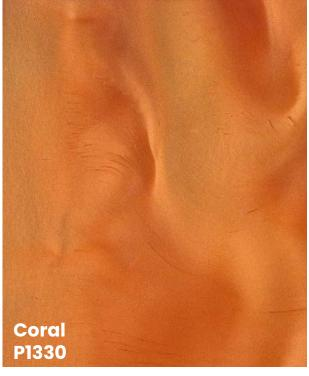


























## sparkle additive


This color-less pearlescent additive enhances the metallic look of pigment floors.

Add a small amount for a slight sparkle or a larger amount for a high-impact glitter effect.






### color-shift\*











## product information

#### sleek & vibrant

PIGMENT is designed to be mixed into high-performance coatings to create unique and vibrant color patterns. The smooth finish of PIGMENT floors provides both seamless protection and a decorative statement.

#### hygienic and seamless protection


Resinous and high-performance flooring systems create seamless surfaces that are extremely durable and easy to maintain. The non-porous surface makes spills easy to clean and provides superior protection against the growth of mold and bacteria compared to tile and grout options

#### design options

The design possibilities of PIGMENT floors are endless. Use multiple PIGMENT colors to create unique effects and color patterns, or, use one color for a more subtle appearance.

Choosing the right basecoat can also affect the look of PIGMENT floors. Choose a lighter basecoat for brighter, more vibrant colors—or a darker basecoat for deeper, more intense colors.





# PIGMENT floor system illustration

For best results, a clear topcoat is recommended to fully seal the PIGMENT and provide a durable wearing surface.

#### benefits of PIGMENT flooring systems

**DURABLE** 

Resinous flooring systems provide superior chemical and abrasion resistance over pre-engineered floors.

**DECORATIVE** 

PIGMENT enhances high-performance flooring and has limitless opportunities for creative color combinations and artistic patterns.

**ECONOMICAL** 

PIGMENT resinous flooring systems provide a cost effective alternative to pre-engineered floors.

**SEAMLESS** 

Resinous flooring creates a seamless, flowing surface that won't collect dirt, moisture, or germs.

HYGIENIC

Resinous flooring systems are wax free and easy to upkeep and clean with just soap and water.

**FLEXIBLE** 

Resinous flooring systems provide a flexible surface that deadens the noise of foot traffic and carts.

**RENEWABLE** 

After years of use, efficiently revitalize your resinous floor by sanding the surface and applying a new topcoat.

